# Surface Mount — Gull-Wing Lead; ON-CATALOG RF Transformer T1-1-KK

T1-1-KK81

CASE STYLE: KK81

0.15 to 400 MHz

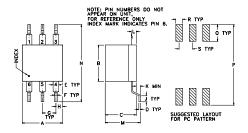
# **Maximum Ratings**

Operating Temperature	-20°C to 85°C
Storage Temperature	-55°C to 100°C
RF Power	250mW
DC Current	30mA
Permanent damage may occur if any	of these limits are exceeds

## **Pin Connections**

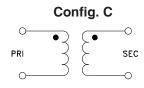
PRIMARY DOT	4
PRIMARY	6
SECONDARY DOT	3
SECONDARY	1
SECONDARY CT	_
NOT USED	2,5

# **Outline Drawing**



# Outline Dimensions (inch)

.05	.05	.100	.020	E .042 1.07	.010	.23	<b>B</b> . <b>27</b> 6.86	.30
grams	.100	.050	.125	P .600 15.24	.575	.26	.036	.020



#### **Features**

- wideband, 0.15 to 400 MHz
- · good return loss
- also available with plug-in (X65) & radial (W38) leads

# **Applications**

- VHF/UHF
- receivers/transmitters

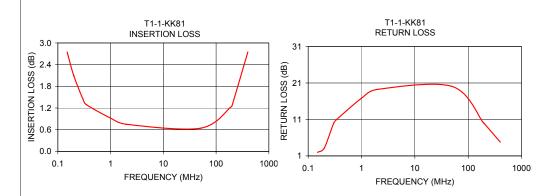
## **Transformer Electrical Specifications**

Ω RATIO	FREQUENCY (MHz)	INSERTION LOSS*		
		3 dB MHz	2 dB MHz	1 dB MHz
1	0.15-400	0.15-400	0.35-200	2-50

<sup>\*</sup> Insertion Loss is referenced to mid-band loss, 0.6 dB typ.

### **Typical Performance Data**

71					
NCY INSERTION ) LOSS (dB)	INPUT R. LOSS (dB)				
2.75	1.98				
2.10	3.10				
1.44	9.92				
1.29	11.10				
0.92	16.82				
0.75	19.24				
0.64	20.06				
1.23	10.15				
1.26	9.90				
2.75	4.79				
	NCY INSERTION LOSS (dB)  2.75 2.10 1.44 1.29 0.92 0.75 0.64 1.23 1.26	NCY INSERTION INPUT R. LOSS (dB)  2.75 1.98 2.10 3.10 1.44 9.92 1.29 11.10 0.92 16.82 0.75 19.24 0.64 20.06 1.23 10.15 1.26 9.90			



- A. Performance and quality attributes and conditions not expressly stated in this specification document are intended to be excluded and do not form a part of this specification document.

  B. Electrical specifications and performance data contained in this specification document are based on Mini-Circuit's applicable established test performance criteria and measurement ins.

  C. The parts covered by this specification document are subject to Mini-Circuits standard limited warranty and terms and conditions (collectively: "Standard Terms"): Purchases of this part. Electrical specifications and performance data contained in this specification document are based on Mini-Circuit's applicable established test performance criteria and measurement instructions.

  The parts covered by this specification document are subject to Mini-Circuits standard limited warranty and terms and conditions (collectively, "Standard Terms"); Purchasers of this part are entitled to the rights and benefits contained therein. For a full statement of the Standard Terms and the exclusive rights and remedies thereunder, please visit Mini-Circuits' website at www.minicircuits.com/MCLStore/terms.jsp