



Fast Recovery Rectifiers

FEATURES

- High efficiency, Low VF
- High current capability
- High reliability
- High surge current capability
- Compliant to RoHS Directive 2011/65/EU and in accordance to WEEE 2002/96/EC
- Halogen-free according to IEC 61249-2-21 definition







MECHANICAL DATA

Case: DO-204AL (DO-41) **DO-204AL (DO-41)**

Molding compound, UL flammability classification rating 94V-0

Base P/N with suffix "G" on packing code - green compound (halogen-free)

Terminal: Matte tin plated leads, solderable per JESD22-B102

Meet JESD 201 class 1A whisker test **Weight:** 0.33 g (approximately)

MAXIMUM RATINGS AND ELECTRICAL CHARACTERSTICS (T _A =25°C unless otherwise noted)							
PARAMETER	SYMBOL	1N 4933	1N 4934	1N 4935	1N 4936	1N 4937	UNIT
Maximum repetitive peak reverse voltage	V_{RRM}	50	100	200	400	600	V
Maximum RMS voltage	V_{RMS}	35	70	140	280	420	V
Maximum DC blocking voltage	V _{DC}	50	100	200	400	600	V
Maximum average forward rectified current	I _{F(AV)}	1.0					Α
Peak forward surge current, 8.3 ms single half sine-wave superimposed on rated load	I _{FSM}	30					А
Maximum instantaneous forward voltage (Note 1) @ 1 A	V _F	1.2				V	
Maximum reverse current @ rated VR T _J =25 T _J =125 T _J =	I _R	5 150				μΑ	
Maximum reverse recovery time (Note 2)	Trr	200				ns	
Typical junction capacitance (Note 3)	Cj	10			pF		
Typical thermal resistance	$R_{\theta JA}$	65				°C/W	
Operating junction temperature range	TJ	- 55 to +150			оС		
Storage temperature range	T _{STG}	- 55 to +150			οС		

Note1: Pulse Test with PW=300µs, 1% Duty Cycle

Note2: Reverse Recovery Test Conditions: IF=0.5A, IR=1.0A, IRR=0.25A Note3: Measured at 1 MHz and Applied Reverse Voltage of 4.0V D.C.



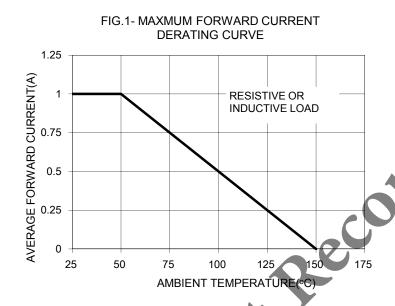
ORDERING INFORMATION					
PART NO.	PACKING CODE	GREEN COMPOUND	PACKAGE	PACKING	
		CODE			
	A0	Suffix "G"	DO-41	3,000 / Ammo box (52mm taping)	
1N493x (Note 1)	R0		DO-41	5,000 / 13" Paper reel	
	R1		DO-41	5,000 / 13" Paper reel (Reverse)	
	В0		DO-41	1,000 / Bulk packing	

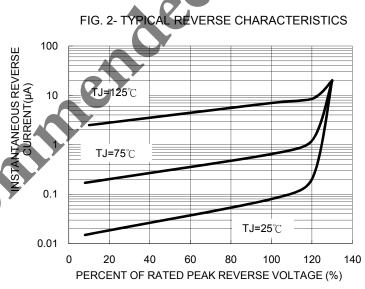
Note 1: "x" defines voltage from 50V (1N4933) to 600V (1N4937)

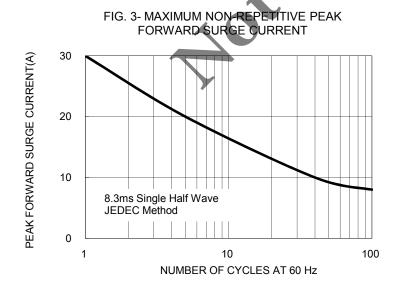
EXAMPLE						
PREFERRED P/N	PART NO.	PACKING CODE	GREEN COMPOUND CODE	DESCRIPTION		
1N4937 A0	1N4937	A0				
1N4937 A0G	1N4937	A0	G	Green compound		

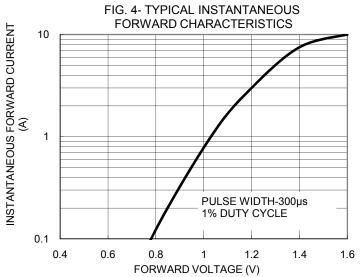
RATINGS AND CHARACTERISTICS CURVES

(TA=25°C unless otherwise noted)

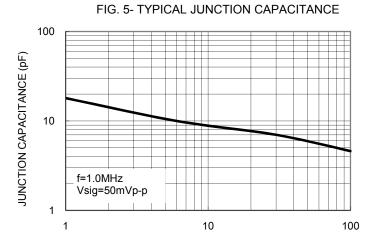






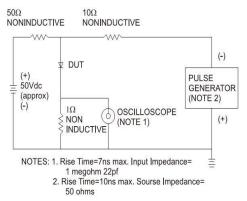


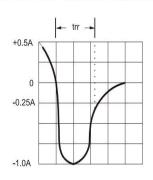




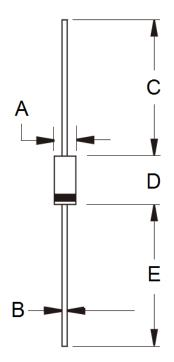
REVERSE VOLTAGE (V)

FIG.6- REVERSE RECOVERY TIME CHARACTERISTIC AND TEST CIRCUIT DIAGRAM





PACKAGE OUTLINE DIMENSIONS



DIM.	Unit	(mm)	Unit (inch)			
DIIVI.	Min	Max	Min	Max		
Α	2.00	2.70	0.079	0.106		
В	0.71	0.86	0.028	0.034		
С	25.40	-	1.000	-		
D	4.20	5.20	0.165	0.205		
E	25.40	-	1.000	-		

MARKING DIAGRAM



P/N = Specific Device Code
G = Green Compound
YWW = Date Code
F = Factory Code





Specifications of the products displayed herein are subject to change without notice. TSC or anyone on its behalf, assumes no responsibility or liability for any errors inaccuracies.

Information contained herein is intended to provide a product description only. No license, express or implied,to any intellectual property rights is granted by this document. Except as provided in TSC's terms and conditions of sale for such products, TSC assumes no liability whatsoever, and disclaims any express or implied warranty, relating to sale and/or use of TSC products including liability or warranties relating to fitness for a particular purpose, merchantability, or infringement of any patent, copyright, or other intellectual property right.

The products shown herein are not designed for use in medical, life-saving, or life-sustaining applications. Customers using or seling these products for use in such applications do so at their own risk and agree to fully indemnify TSC for any damages resulting from such improper use or sale.

Document Number: DS_D1310014 Version: F13

Mouser Electronics

Authorized Distributor

Click to View Pricing, Inventory, Delivery & Lifecycle Information:

Taiwan Semiconductor:

1N4937 1N4934 1N4935 1N4936 1N4933 1N4934 ROG 1N4937 ROG 1N4935 ROG 1N4933 ROG 1N4936 ROG