





# Model RFP-250-100RM-S

# Flanged Resistors 250 Watts, $100\Omega$



# Features:

- DC 2.0 GHz
- 250 Watts
- BeO Ceramic
- Non-Nichrome Resistive Element
- Welded Silver Leads
- Low VSWR
- 100% Tested
- RoHS Compliant

### **General Specifications**

Resistive Element Thick film

Substrate Beryllium oxide ceramic

Cover Alumina ceramic

**Mounting flange** Copper, nickel plated per QQ-N-290

**Leads** 99% pure silver (.005" thick)

#### **Electrical Specifications**

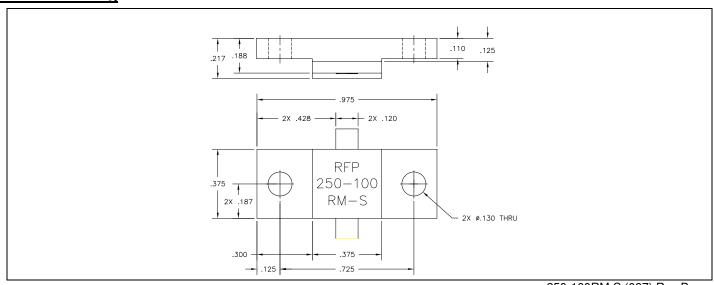
Resistance Range: $100 \text{ ohms}, \pm 5\%$ Frequency Range;DC - 2.0 GHzPower:250 WattsCapacitance3.3 pF

Tolerance is  $\pm 0.010$ ", unless otherwise specified. Designed to meet of exceed applicable portions of MIL-E-5400. Operating temperature is -55 $^{\circ}$ C to 150 $^{\circ}$ C (see chart for derating temperatures).

All dimensions in inches.

Specifications subject to change with out notice.

#### **Outline Drawing**



250-100RM-S (097) Rev B





Available on Tape and Reel For Pick and Place Manufacturing. USA/Canada: (315) 432-8909 Toll Free: (800) 544-2414 Europe: +44 2392-232392

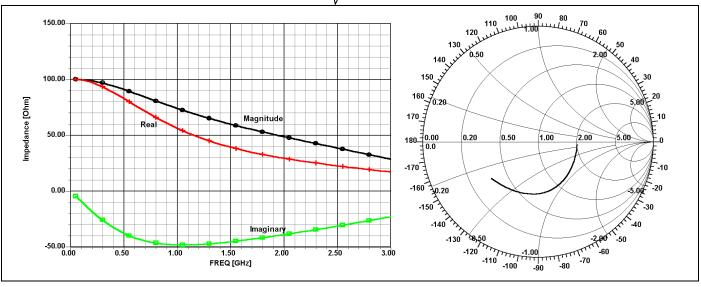
# Model RFP-250-100RM-S



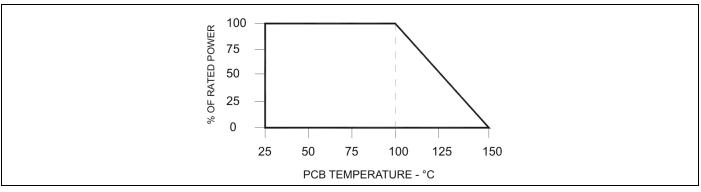
## **Typical Performance:**



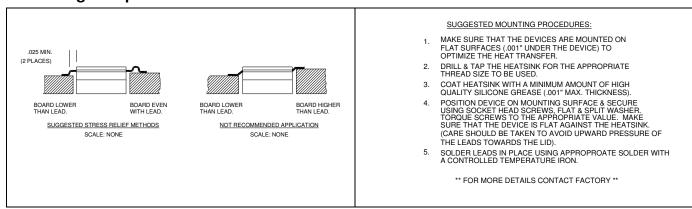




#### **Power De-rating:**



## **Mounting Footprint and Procedure:**



250-100RM-S (097) Rev B

USA/Canada: Toll Free: Europe: (315) 432-8909 (800) 544-2414 +44 2392-232392

Available on Tape and Reel For Pick and Place Manufacturing.



